

#### Dolan DNA Learning Center Expert Advisors and Corporate Support

We are lucky to have high-level support from two advisory bodies: the DNALC Committee and the Corporate Advisory Board (CAB). The Education Committee formulates policy and assists with strategic planning, whereas the CAB provides a liaison to the Long Island business community. The CAB conducts an annual golf tournament and a fund campaign that are the major sources of unrestricted funds to support the DNALC.

#### DNALC Committee Chairperson: Laurie Landeau, V.M.D.

Marion Wood Ahmed Lori Bressler Edward A. Chernoff Lola N. Grace Suzanne Kleinknecht Suzanne Leeds Lawrence Scherr, M.D. Arthur M. Spiro Peter Tilles Edward Travaglianti Marianne Dolan Weber

Corporate Advisory Board Chairperson: Edward A. Chernoff, Motors & Armatures Inc. CSHL Trustee Liaison: Laurie Landeau, V.M.D.

Michael Aboff, Aboff's Inc. Paul Amoruso, Oxford & Simpson Realty Rocco S. Barrese, Dilworth & Barrese Edward Blaskey, Commerce Bank Thomas J. Calabrese, Daniel Gale Sothebys International Realty Richard A. Catalano, KPMG, LLP Marian Conway, Roslyn Savings Foundation James Chinitz, Population Diagnostics Dan Decker, Eppendorf North America Robert Dickstein, Ph.D., Pall Corporation David Epstein, Ph.D., OSI Pharmaceuticals, Inc. Candido E. Fuentes-Felix, M.D., F.A.C.S. David Garbus, Huntington Business Products Centre Lawrence Goodman, Curtis, Mallet-Prevost, Colt & Mosle LLP Mary Jane Helenek, Luitpold Pharmaceuticals Diana Hoadley, JP Morgan Arthur D. Herman, Herman Development Corporation Robert Hoppenstedt, Bethpage Federal Credit Union

Robert Isaksen, Bank of America Neil M. Kaufman, Davidoff, Malito & Hutcher John C. Kean III, Kean Development Corporation Norman Kelker, Enzo Life Sciences Robert Keller, Keyspan Foundation Teresa Kemp-Zielenski, United Way of Long Island Scott Livingston, Axiom Capital, Livingston Group James E. Mattutat, Ingleside Investors, Inc. John Passarelli, MD Patricia Petersen, Daniel Gale Sothebys Real Estate Frank Posillico, Rose Racanelli Realty/Aireco Christiaan B. Reynolds William D. Roche Charles R. Schueler, Cablevision Lee Shuett, Nikon Instruments Kurt Timmel, Marsh USA Jeffrey K. Tupper, U.S. Trust Company of New York Robert Van Nostrand, AGI Dermatics Hans Zobel, Festo Corporation

# DOLAN DNA LEARNING CENTER EXECUTIVE DIRECTOR'S REPORT

Preparing students and families to thrive in the gene age

ADMINISTRATION	INSTRUCTION	BIOMEDIA	DEVELOPMENT
Mary Lamont	Elna Carrasco	Steven Blue	Cornel Ghiban
Valerie Meszaros	Jennifer Cutillo	John Connolly	Bruce Nash
David Micklos	Natalia Hanson	Eun-Sook Jeong	Jermel Watkins
Karen Orzel	Brian Lang	Susan Lauter	
Carolyn Reid	Erin McKechnie	Chun-hua Yang	
	Amanda McBrien		
	Lauren Weidler		

TECHNOLOCV

For practical, philosophical, and political reasons, plant research has lagged behind medically oriented research. Practically, the plant cell presents its own tremendous barrier to research. Although animal cells are surrounded by a single permeable membrane, plant cells also include a tough cell wall. This "wooden box" makes plant cells difficult to genetically engineer. Transformation—the process of inserting a new DNA sequence into a living cell and the constraining point in the genetic engineering of a species—was first accomplished in bacteria in the 1970s and in animal cells in the 1980s. However, plant cells could not be reliably transformed until the 1990s.

Philosophically, humans are naturally self-absorbed with improving the quality and length of their own lives. After World War II, this desire was translated into political will by Vannevar Bush. As director for the Office of Scientific Research and Development (OSRD), he had marshaled the academic research effort in support of the war. In his 1945 report, *Science, The Endless Frontier*, Bush eloquently argued that the federal government should maintain the strong sponsorship of academic research it had established during the war, but to bend it toward fostering improved public health. This led to the rapid expansion of the National Institutes of Health (NIH) and its rise as the preeminent medical research organization in the world. In the 1960s, Mary Lasker joined with Senators J. Lister Hill and John E. Fogarty to raise public and political awareness of cancer, which stimulated the ascension of the National Cancer Institute as the largest of all the national institutes.

Plant research had received early federal support through the system of land grant universities established by Congress in 1862. Now sponsored by the Department of Agriculture, this decentralized research program produced the "green revolution" that dramatically increased crop yields through a combination of improved plant cultivars, petrochemical fertilizers, and mechanization. However, despite the lobbying of congressmen from agricultural states, in the post-war era, the Department of Agriculture's research budget fell far behind NIH's. At \$2.3 billion, the Department of Agriculture's 2007 research budget was less than 10% of the NIH's \$28.4 billion budget.

In the last 10 years, basic plant research has received a new champion—the National Science Foundation (NSF). Given NIH's public health mandate, NSF has been excluded from funding most human or medically oriented research. Thus, NSF sat on the sidelines during the sequencing of the human genome and important model organisms. However, with the advent of the National Plant Genome Initiative (NPGI) in 1988, NSF rose to fill a vacuum in plant genome sequencing that was not being filled by the Department of Agriculture. NSF became the lead agency in the focused effort to determine the DNA sequences of the grains and other crop plants that feed most of the world's population—with the hope that insights into plant genomes would fuel a second green revolution, allowing us to feed the ten billion people expected to occupy the planet by 2050. During the last decade, NPGI provided \$780 million in research funding, culminating in a \$29.5 million NSF project to sequence the maize (corn) genome.

#### iPlant Consortium

With the maize genome sequence imminent, NSF announced in 2007 a \$50 million grant competition to establish a cyberinfrastructure to integrate genome data with insights across many disciplines of plant research. The DNALC was fortunate to have been included in the *iPlant Consortium*, headed by the University of Arizona, which won this five-year award. Through a series of symposia and workshops, the *iPlant Consortium* will engage the research community to identify a number of "grand challenges" whose resolution will include input from scientists working at all levels of plant function and organization: molecular biology, genetics, genomics, biochemistry, cell biology, physiology, plant breeding, systematics, ecology, and evolutionary biology. Each *Grand Challenge* Team will then work with computer scientists at the University of Arizona and Cold Spring Harbor Laboratory to develop a "discovery environment" that will provide bioinformatics and database tools to integrate findings across disciplines. As a member of the Education, Outreach, and Training (EOT) Component, the DNALC will work with the project team to embed outreach materials within the *iPlant* portal, thus tightly linking plant research and education.

The DNALC will receive \$2.1 million to develop an educational gateway at the *iPlant* portal and work with the *Grand Challenge* Teams to develop educational interfaces to the *Discovery Environments*. Our objective is to get tools and data sets into the hands of high school and college faculty who are "gatekeepers" at the cusp of research and science education. We will extract elements from the *Discovery Environments* and package them with example data in intuitive, visually appealing interfaces. The objective is to engage novices and allow them to quickly learn the rudiments of integrative analysis and then generalize these skills to gain insight into biological concepts. Whenever possible, each tool will be packaged in an attractive "skin" and take on the properties of a stand-alone, desktop object.

During years 2–5 of the grant, we will conduct a nationwide program of 1.5-day workshops to train 1000 science teachers on how to use the *iPlant* tools for student projects that support integrative and computational thinking. The workshops will target faculty in the "2+2+2" continuum of advanced high school, two-year college, and four-year college. These biologists will need a basic understanding of how to use the *Discovery Environments* and educational interfaces to apply to their own research and to use with classes they teach.

#### **Continuing Plant Research Collaborations**

Plant biologists are now in transition from an era when their experiments were limited by the time required to collect new data to a new age when there is literally too much new data to effectively analyze. Faced with exponentially accumulating data from genome sequencing projects, plant scientists rely heavily on computers to search for genes and other functional components of chromosomes. The *iPlant* award marked the culmination of the DNALC's continuing effort to train teachers on how to access this sort of genome data and to analyze it with the same tools used by research biologists.

In 2007 we thus continued several collaborations with researchers to provide high school and college faculty access to the new world of plant genomics. We worked with CSHL researchers Lincoln Stein and Doreen Ware on their NSF-funded *Gramene* project, which provides informatics tools for analyzing and comparing grain genomes. Our companion Internet site, *Dynamic Gene* (www.dynamicgene.org), provides background information on gene analysis and bioinformatics tools that enable students to analyze genes from the newly sequenced rice genome. Because many of these genes have only been predicted using computer algorithms, students may well be the first "scientists" to examine many of these genes in detail.

Animated tutorials in the *Meaning, Structure*, and *Evidence* sections of the site explain how DNA sequence encodes information, how computers identify patterns that predict gene structures, and how experimental evidence complements computer predictions to correctly identify genes. The *Annotation* section provides detailed instructions on how to analyze a predicted gene with *Apollo*, research software developed to analyze the *Drosophila* genome. The *Projects* section allows students to download fragments of the rice genome, annotate predicted genes, and upload their results to compare with classmates or share with researchers. During the year, Faculty Fellows Bob Wheeler (Pine Creek High School, Colorado Springs, Colorado) and Debra Burhans (Canisius College, Buffalo, New York) contributed many improvements to the site, including narrated tutorials and animations on experimental evidence used to confirm computer predictions.

We continued our collaboration with CSHL researchers Dick McCombie and Marja Timmermans, and Mike Scanlon at Cornell University to encourage underrepresented minorities to teach and study plant genomics. In past summers, six Faculty Fellows have spent two weeks working in plant genome labs at CSHL or Cornell and one week working with us at the DNALC. In 2007, we collaborated with Faculty Fellows Gokhan Hacisalihoglu and Diomede Buzingo to conduct teacher training at their home institutions-Florida Agricultural & Mechanical University (Tallahassee) and Langston University (Oklahoma). These three-day workshops presented a lab and Internet-based curriculum on modern plant research to mixed groups of high school and college faculty. Fellows Olga Kopp, Mary Smith, Muhammad Mian, and Javier Gonzalez also hosted 1.5-day follow-up workshops at their institutions: Utah Valley State College (Orem, Utah), North Carolina Agricultural & Technical State University (Greensboro, North Carolina), Rust College (Holly Springs, Mississippi), and Texas Agricultural & Mechanical University (Weslaco, Texas). Building on previous workshops conducted at each site, the follow-ups introduced teachers to mobile "footlockers" that include PCR (polymerase chain reaction) and electrophoresis equipment needed to conduct experiments that test for GM foods and to analyze transposon polymorphisms in maize and Arabidopsis. Workshop participants can borrow the equipment footlockers from host institutions for use in their classes, removing a major barrier to the implementation of modern experiments in plant molecular genetics.

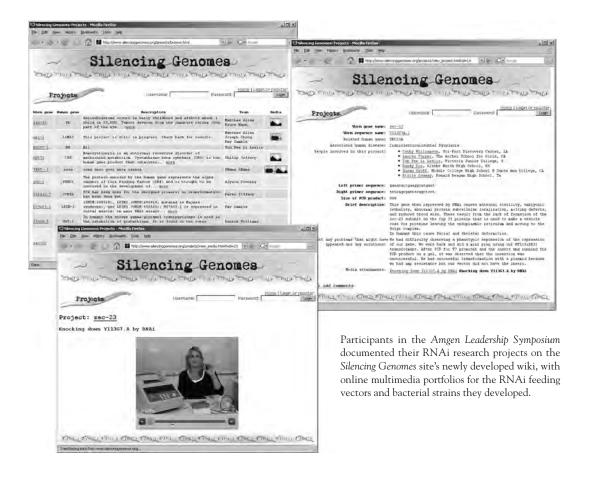
#### Record Year for New Grants

The educational grant programs to which the DNALC applies are suffering from the same low funding rates as research programs. Evidence of the dire straights at the NSF: there are no longer any distinct programs to provide in-service training for science teachers. These programs had, since the 1950s, provided summer institutes that kept science teachers up-to-date and were a major source of funding for our own training activities. Despite this extremely difficult funding situation, we obtained three new teacher-training grants. Along with the *iPlant* award, these grants brought to \$3.67 million the total of new federal and foundation grants received—our largest one-year total since opening in 1988.

NSF Course, Curriculum, and Laboratory Improvement Program: Phase II Project (\$444,134 over 2 years). Today's biology students will face the future challenge of unraveling the biological meaning of the millions of genome sequences that are rapidly accumulating in DNA databases. RNA interference (RNAi) provides a powerful tool to move directly from DNA sequence to the analysis of gene function in living organisms. During Phase I of this project, we developed an experiment- and bioinformatics-based curriculum, *Silencing Genomes*, that explores RNAi in the model eukaryotic organism, *Caenorhabditis elegans*. The curriculum begins with observation of mutant phenotypes and basic worm "husbandry" and then progresses to simple methods to induce RNAi and use RNAi to rescue (compensate) a mutant phenotype. A more advanced experiment uses "single-worm PCR" to examine the mechanism of RNAi, comparing the DNA of worms with identical phenotypes induced by either RNAi or a gene mutation. The curriculum culminates with open-ended methods that support student projects. Students can perform RNAi "from scratch" using bioinformatics to identify a target gene and develop their own RNAi reagents. Students also have free access to the DNALC's collection of RNAi feeding strains, which can be used to screen for genes involved in a particular biological pathway.

An online lab notebook *Silencing Genomes* (www.silencinggenomes.org) combines lab methods with userfriendly features adapted from the DNALC's popular text DNA Science, including flow charts, reagent recipes, and extensive instructor information. Supporting resources include photos and video of *Caenorhabditis elegans* mutants, as well as a simple checkout system to obtain any of 80 C. *elegans* mutants and *Escherichia coli* feeding strains. The site also provides a launch pad for bioinformatics exercises that accompany each experiment. This is, to our knowledge, the first integrated set of RNAi experiments specifically designed for the teaching laboratory, and the completion of the Phase I project coincided with the awarding of a 2006 Nobel Prize for the discovery of RNAi.

The Phase II project will introduce the *Silencing Genomes* curriculum to 208 college teachers at week-long workshops conducted at eight sites nationwide. At least half of the workshops will be conducted at historically Black or Hispanic institutions, which will triple participation by underrepresented minorities. In a unique capacity-building effort, workshop participants will collaborate to develop targeting vectors to silence approx-



imately 100 C. *elegans* genes, which will be freely available to students and teachers. During a 1.5-day followup workshop, participants will test their feeding vectors and develop online multimedia portfolios, including videos, a notes-enabled *Wiki* report, and a simple bulletin board. Thus, each vector will include its own evolving record of how it has been developed and used by a community of committed "experts."

**NIH Science Education Partnership Award: Phase II Project** (\$377,644 *over 2 years*). With Phase I funding, we developed *Inside Cancer* (www.insidecancer.org), a multimedia Internet resource for understanding the molecular genetic basis of cancer. On a biological level, the site takes students inside the cell to explore the molecular and genetic roots of cancer. On a sociological level, it provides the insider's perspective of the world of cancer research. One objective is to help students understand how modern concepts from molecular and cellular genetics are being integrated into ideas about cancer diagnosis, prevention, and treatment. Another objective is to allow students to learn modern biology in the same way as basic cancer researchers—by meeting scientists, seeing how experiments are done, and visualizing the unseen world of genes and molecules.

The Phase II project will focus on disseminating the *Inside Cancer* site to precollege teachers and evaluating its educational effects. During the term of the grant, 800 secondary biology and health teachers will receive intensive training at one-day workshops held at 20 sites nationwide. The workshops will be conducted in conjunction with teacher professional meetings and science outreach programs at universities and historically Black and Hispanic institutions. Forty workshop participants will receive fellowships to conduct second-round training to reach an additional 640 teachers. Participants' teaching behaviors will be monitored over time, and a controlled study will compare attitudinal and learning effects among 280 high school students. We will also develop an online *Teacher Center* with links to teaching standards, tools to build custom multimedia presentations, and an exchange for collaboratively generated lesson plans.

Howard Hughes Medical Institute (HHMI) Initiative for Biomedical Research Institutions (\$746,243 over 5 years). This professional development program is a collaboration with the New York City Department of Education (DOE) to develop a strong base of teachers who can competently introduce six "targeted" experiments in genetics and biotechnology at identified points in required science courses. The program focuses on the 8<sup>th</sup> and 9<sup>th</sup> grade levels, where all students receive their first, and often last, exposure to genetics and biotechnology. During the course of the grant, 820 teachers will receive four days of training, which will certify them to implement the target labs. Embedded within the school year, the certificate training will allow educators to readily implement their new knowledge and abilities. Two weeks of leadership training conducted during the summer will then allow 160 teachers to extend their expertise, develop student research capabilities, and formulate biology electives. An equipment footlocker and reagent kit administered by the DNALC will also support each targeted lab.

The project will be unique in the extent to which student and purpose-built computer tools and multimedia items will support teacher learning. A mini-Internet site, or *Lab Center*, will accompany each targeted laboratory and will include (1) a video introduction to the experiment, (2) interactive and PDF versions of the experiment, (3) follow-up activities, (4) science stories that relate the experiment to local research, (5) scientist interviews, (6) animations, and (7) selected links. Registered teachers will be able to customize the *Lab Center* to include class name, selected links, bulletin board for class announcements, and lab results. An editor will allow teachers to select from more than 3000 multimedia items and include them in windows within the *Lab Center*. Each customized *Lab Center* will be stored on the DNALC server and accessed by students using a unique address associated with the teacher's profile. We will increase the local appropriateness of instruction by linking each lab to NY "science stories," a series of minidocumentaries about the past or current work of notable researchers from CSHL, The Rockefeller University, Columbia University, American Museum of Natural History, Cornell University, and other New York institutions.

#### Harlem DNA Lab

The HHMI was a substantial step toward the fruition of our dream of a DNALC facility to serve the students and teachers of New York City. Since its founding in 1988, the DNALC has provided hands-on experiments for a third of a million students from the New York Metropolitan area during half-day field trips, in-school instruction, and week-long DNA camps. The natural clientele for this enrichment has been students who attend schools within a 40-minute commute of Cold Spring Harbor. In 2002, we partnered with the North Shore–Long Island Jewish Health System to open a satellite facility, DNALC *West*, in Lake Success. However, because of rules that restrict New York City school buses from traveling outside the city, the DNALC's local programs have primarily benefited the relatively affluent school systems of Nassau and Suffolk Counties.

In July 2006, we received a \$50,000 planning grant from the Goldman Sachs Foundation to develop support for a satellite center to extend the DNALC's expertise in genetics instruction to the students and teachers of New York City. As part of the HHMI proposal, New York City Schools Chancellor Joel Klein provided us exclusive use of a 1200-square-foot classroom in the John S. Roberts Educational Complex (MS45) in East Harlem in which to provide teacher training. By year's end, this space had been renovated identically to our facility in Cold Spring Harbor, including our signature student lab desks, and opened on schedule in early spring 2008.

Because the HHMI teacher-training program will occupy only about 20% of the lab's capacity, the facility will support a broader program of science enrichment to New York City students. *Harlem DNA Lab* will serve approximately 4000 6<sup>th</sup> to 12<sup>th</sup> grade students per year, offering them access to accelerated lab experiences that heretofore have been primarily offered to students from Long Island. The Jerome L. Greene Foundation provided \$100,000 for equipment for experiments ranging from basic genetics and cell microscopy to modern DNA manipulation and forensic biology. State-of-the art gene chip readers and DNA sequencers will help us begin to fulfill our vision of enabling every New York City student to see their own DNA before they graduate from high school.

During the academic year, each John S. Roberts student will participate in three to four genetics laboratories at the facility, and students from schools throughout New York City will visit the facility for half-day "lab field trips." During the summer, week-long camps will provide intensive enrichment for top students citywide. (The



The *Harlem DNA Lab* logo is used on brochures, letterhead, and the *Harlem DNA Lab* Internet site (www.dnalc.org/harlemdnalab/).

DNALC has applied for funding from the New York State Excelsior Scholars Program to support four weeks of instruction for middle school students in summer 2008.) A cadre of student interns will provide lab support and conduct independent research projects that will allow them to compete in state and national science competitions—and seamlessly transition to research projects at local universities and research institutions.

All activities are sequenced, so that a student can grow academically and be tracked through multiple experiences over a period of years. The experiments embody key concepts and process skills of the New York City *Scope and Sequence for Science*, the New York State *Science Core Curriculum*, and the *National Science Education Standards*. The lab program is also in syncs with New York City's strong existing base of biological and clinical research and the emerging biotechnology industry that will be supported at the new East River Science Park.

Harlem DNA Lab will make cost-effective use of instructional technology and methods developed with more than \$26 million in federal and foundation grants. The venture will also draw on our experience in establishing teaching centers worldwide. Like DNALC West, the Harlem DNA Lab will be a satellite—directly administered by the DNALC and staffed by DNALC personnel. In this way, we can control the quality of instruction and offer New York City students an experience that is identical to that received by their Long Island peers.



Harlem DNA Lab can provide a reproducible model for how science institutions can interact with large school systems to help transform science education for urban students. We also hope that it will establish our presence in Manhattan and provide a springboard for the establishment of a stand-alone facility equal in size to the Dolan DNALC (10,000 square feet).

#### Supporting Real Forensic Biology

In the mid-1980s, British researcher Sir Alec Jeffreys coined the term "DNA fingerprinting" and was the first to use DNA variations (polymorphisms) in human paternity, immigration, and murder cases. Jeffreys discovered a class of repeat polymorphisms, termed VNTRs (variable number of tandem repeats), in which a DNA sequence is repeated end-on-end. Like boxcars in a train, different numbers of DNA repeats create alleles that differ in length. The alleles inherited from mother and father can be separated by electrophoresis, and the specific combination is "scored" as a genotype.

In the late 1980s, the DNALC worked in parallel to researchers as they developed a PCR-based assay for human VNTRs called D1S80. Although D1S80 became the first amplified polymorphism used in forensic biology—and was part of the evidence in the O.J. Simpson murder case—the DNALC abandoned this experiment because the different alleles proved to be impossible to distinguish using simple gel electrophoresis. In the meantime, human forensic analysis moved on to STRs (short tandem repeats), which are detected on a DNA sequencer.

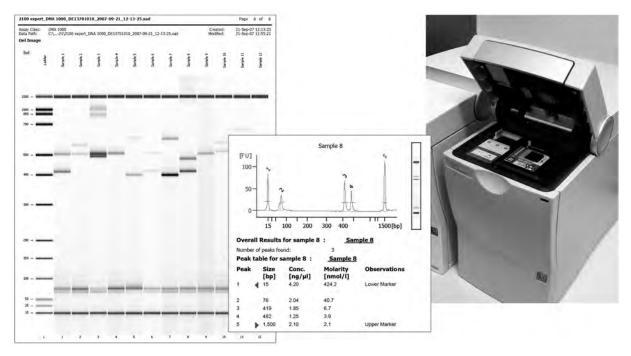
With the current rage over forensic biology, caused primarily by the television show *Crime Scene Investigation* (CSI), we decided to revive D1S80 analysis for student field trips. This required entirely revamping the way in which we analyze student DNA. First, we developed a fast PCR protocol that uses a two-temperature profile to cut cycling time in half—to just 30 minutes. Second, we shifted electrophoresis to an Agilent microfluidics chip that separates D1S80 alleles in two minutes per sample. Amplified DNA fragments pass through microfluidic channels and each digital output displays the concentration and size of each allele. A set of 12 samples is entirely analyzed in 30 minutes, including generating a PDF genotype report for each student. The electrophorogram result is identical to a single channel of the CODIS panel used in criminal investigations.

As a result, students can have a complete experience in forensic DNA analysis—from introduction, to buccal DNA isolation, to PCR amplification, to electrophoretic analysis, to analysis of electropherograms and population genetics—in a single 3.5-hour lab session. D1S80 forensic analysis will be routinely available in 2008 for classes visiting the Dolan DNALC and *Harlem DNA Lab*. We believe that we will be first group worldwide to make this sort of automated DNA analysis available to large numbers of precollege students.

This state-of-the-art technology was made possible through two important donations. Leo Brizuela, Director of Biology at Agilent Technologies and a former CSHL employee, arranged the donation of a Bioanalyzer valued at \$16,280. Tom White, Chief Scientific Officer of Celera, arranged the donation of a super-fast Veriti thermal cycler, valued at \$7,995, from Applied Biosystems. Dr. White was an early supporter of our work to popularize PCR, helping us to obtain an educational license and donating several of our first PCR machines in the early 1990s.

During the year, we also continued to support a second forensic DNA experiment by providing free sequencing of student DNA samples submitted by biology classes worldwide. This project analyzes the DNA found in the cell's energy-producing organelle, the mitochondrion (mt). With thousands of copies of the mt chromosome per cell, as opposed to two copies of nuclear chromosomes, mt DNA is abundant in tissue samples. Thus, mt DNA is the DNA of last resort in forensic cases where tissue remains are very old or degraded. Forensic analysis usually focuses on the noncoding "control" region of the mt chromosome that rapidly accumulates mutations and, thus, is highly variable between people. This is the same DNA analyzed by National Geographic's *Genographic Project* and described in the popular book *The Seven Daughters of Eve.* Notably, mt DNA was used to identify the remains of the Romanov royal family and to determine the relationship of Neandertal fossils to modern humans.

Using DNALC protocols or ready-to-use kits available from several science suppliers, students use PCR to amplify a 440-nucleotide sequence of their mt control region and send their amplified samples to the DNALC via overnight mail. The student samples are prepared for sequencing by college interns Alina Duvall (Hofstra University) and Jennifer Aiello (Long Island University at C.W. Post). The samples are then sent to the CSHL



CSI-DNALC: Using the new Bioanalyzers, gel images and electropherogram results are available to each student.

sequencing center in Woodbury, where they are processed on an Applied Biosystems 3730xi Genetic Analyzer. The finished sequences are uploaded to a student DNA database at the DNALC's *BioServers* Internet site (www.bioservers.org). The *Sequence Server* site provides tools to perform comparative analysis of mt DNA sequences from world populations, as well as ancient samples, including Neandertal and Otzi "the ice man."

In 2007, we sequenced 6303 student DNA samples submitted by high schools and colleges from 34 states and British Columbia. On average, results were posted on the *Sequence Server* site within 16 days of receipt. The free *Sequencing Service* is made possible by the donation of sequencing reagents by Applied Biosystems.

#### Visitation and Student Instruction

Annual visitation reached 41,897 in 2007. This included 19,973 students who conducted experiments at the DNALC or DNALC West and 10,629 who received in-school instruction by DNALC staff members. More than half of all visitors (20,909) were middle school students who conducted experiments under the banner of *Genetics as a Model for Whole Learning (GMWL)*. Cablevision's *Long Island Discovery* multimedia show drew 6750 visitors, primarily fourth graders studying Long Island history.

A record 971 students participated in week-long summer camps conducted at the DNALC, DNALC *West*, Central Islip High School, Sarah Lawrence College (Bronxville), and Aspen High School (Colorado). This great result was facilitated by a new system for online registration and payment via PayPal. More than 60% of parents took advantage of this streamlined way of enrolling their children, saving valuable staff time.

The roundworm *C. elegans* made its first appearance in summer camps this year. In *Fun with* DNA, 5<sup>th</sup> to 6<sup>th</sup> grade students used stereomicroscopes to compare wild-type and mutant worms, illustrating that gene mutations cause visible changes in traits. In *Genetic Horizons*, 8<sup>th</sup> to 9<sup>th</sup> graders used RNAi to induce phenotypes and bioinformatics to learn more about the genes they were disrupting. These were likely the first middle school students in the world to use RNAi!

We also initiated a collaboration with *Project Grad Long Island*, a nonprofit organization that works within economically disadvantaged communities to increase high school graduation rates. *Project Grad* provided scholarships and daily bussing for 26 middle school students from the Westbury school district to attend a week-

long camp at DNALC West. This custom experience—combining hands-on labs from our popular *Fun with DNA* and *World of Enzymes* camps—was designed to build a strong foundation in basic genetics and molecular biology for future high school work.

The annual *Great Moments in DNA Science* honors seminar series drew 437 students for insights into modern biological research. Dr. Elizabeth Murchison explained how scientists are attempting to understand the genes involved in a mysterious transmissible cancer in Tasmanian devils, with the hope of saving this unique animal from extinction. Dr. Bill Keyes discussed an intriguing theory about how cellular mechanisms aimed to protect our bodies from cancer may also contribute to aging. In the final lecture, Dr. James Watson presented anecdotes from his latest book about how to succeed in science. *Saturday DNA!* continued to be popular with both students and adults, drawing 350 participants for hands-on sessions ranging from "Jellyfish Genes" to "CSI: Learning Center."

In its second year, our partnership with Cold Spring Harbor High School (CSHHS) provided a challenging experience for ten students. The year-long "capstone" course was coinstructed by DNALC staff and CSHHS biology teacher Scott Renart, with students coming on alternate days to the DNALC for their final two class periods. The course emphasized critical thinking and included



Fifth grade students observe C. elegans.

experiments and independent projects across a range of biological systems. A bacterial unit focused on recombinant DNA technology and gene manipulation; a plant unit analyzed transgenes in genetically modified food and newly sequenced genes in rice; human-based experiments used molecular tools to examine human origins and genetic variation; and work with *C. elegans* introduced the cutting-edge RNAi technique.

During the winter, graduate students from the Watson School of Biological Sciences completed 12 halfday teaching sessions during their annual rotation at the DNALC. During the first phase of training, each pair of students observed a DNALC instructor at work and organized a lesson plan that integrated their own perspectives. In the second phase, each pair worked closely with a DNALC instructor to coteach several labs, developing their communication skills and preparing them for independence. During the final phase, each pair was responsible for presenting an entire lab, under the close observation of a DNALC staff member. After completing this cycle for middle and high school classes, students chose three additional lessons to independently demonstrate instructional and classroom management skills.

#### **Faculty Training**

In 2007, more than 500 educators participated in a variety of professional development activities conducted at sites around the United States and Europe. With sponsorship primarily from the NSF, we collaborated with 13 host institutions to conduct 1.5–5-day workshops on plant genomics, bioinformatics, and RNAi. Demand for these workshops remained strong, with 384 applicants competing for 226 spaces. Five of these workshops were conducted at historically Black (HBCU) or Hispanic (HACU) institutions, where 36% of participants were Black or Hispanic. Overall, 27% of participants at offsite workshops were underrepresented minorities, mirroring their proportion among American residents (2005 Census Figures). An additional 250 educators attended workshops at professional meetings in the United States and Europe, which covered topics including neurobiology, bioinformatics, the molecular genetics of taste and smell, detecting GM foods by PCR, DNALC online tools for education, and forensic analysis of the Romanov family remains.

Twenty-five high school teachers, representing 14 states and Singapore, attended the annual Amgen Leadership Symposium in Human and Genomic Biology. Initiated in the mid-1990s with NSF support, the Leadership Symposium is the DNALC's capstone course, aimed at providing super-order training for progressive biology teachers who emphasize hands-on instruction in genetics or biotechnology. During their three-week residence, participants lived and breathed science on the CSHL campus, where they walked in the footsteps of Nobel laureates.

The curriculum began with two weeks of the DNALC's latest experiments on RNAi, human DNA polymorphisms, and bioinformatics. Participants explored RNAi in the roundworm C. elegans, first observing mutant



Leadership participants strike a pose with James Watson and Learning Center staff on the DNALC terrace.

phenotypes and learning basic worm care, progressing to simple methods of inducing RNAi, and then to the construction of their own reagents to "knock down" a gene of their choice. Participants examined their own DNA for several polymorphisms. Point mutations in mitochondrial DNA and an *Alu* insertion on chromosome 16 provided an entry point into the study of human populations and early migrations of our species. A mutation in a taste receptor correlated with the ability to taste the bitter chemical phenylthiocarbamide (PTC), showing the relationship between genotype and phenotype. Participants used a variety of online tools and DNA sequence analysis software to find gene elements in DNA sequences, to find genes in databases, and to compare computer predictions with biological evidence. The *Symposium* concluded with a week of independent or group projects that included optimizing RNAi methods for classroom instruction, screening a variety of supermarket foods for DNA evidence of genetic modification, annotating newly discovered genes from the rice genome, and creating video introductions to RNAi experiments. The experience was further enhanced by seminars by CSHL plant biologist Robert Martienssen, CSHL structural biologist Leemor Joshua-Tor, and Nobel laureate James Watson.

The DNALC continued to provide teacher training under its long-term collaboration with the Singapore Ministry of Education. Initiated in 2000 with a visit by Minister Rear Admiral Teo Chee Hean, the collaboration was guided by a memorandum of understanding through which licensed DNA learning centers were established at the Singapore Science Center and National Institute of Education. Two junior college teachers and an instructor from the Singapore Science Center participated in the *Leadership Symposium*, and five elementary teachers came in November for a two-week attachment. The attachment included hands-on lab work, lab preparation, and instructional pedagogy. The Singaporean teachers observed and cotaught labs alongside DNALC instructors and visited several local elementary schools. Each teacher developed a plan for translating their experience into hands-on instruction for Singaporean students.

#### Internet Visitation and Development

Visits to DNALC Internet sites rose to 7.14 million in 2007. The brightest spots were the *Image Archive on the American Eugenics Movement*, which more than doubled to 731,913 visits, and *Inside Cancer*, which increased 63%, to 196,138 visits. We began tracking the amount of data downloaded from our sites in February and were impressed to see that our content-based sites averaged more than 47 gigabytes (GB) per month. According to answers.com, one GB of data is roughly equivalent to 1000 novels at 100,000 words each, 18 hours of MP3 music, or 12 hours of Flash video. *DNA Interactive*, our richest multimedia site, came out on top of this statistic, serving a total 1200 GB in the year.

We launched two new Internet sites in 2007. *Silencing Genomes* offers laboratory and bioinformatics exercises to introduce students to RNAi and its effects on *C. elegans* anatomy and behavior. *Dynamic Gene* introduces modern concepts of gene analysis and provides "doable" student projects using research tools to analyze new genome data. *RedOrbit.com*, a science community site, recognized *Silencing Genomes* (June 13) as well as *Inside Cancer* (August 27) as "Red Hot Sites of the Day."

We were disappointed, however, by the decreased visitation to our home page, Gene Almanac, and to Your Genes, Your Health and DNA from the Beginning. The decrease at Gene Almanac most likely reflects the fact that increasing numbers of visitors now reach our family of Internet sites directly by Internet searches, without going by way of the home page. We believe that the decreases at Your Genes, Your Health and DNA from the Beginning relate to the fact that content created in Adobe's multimedia authoring tool Flash is less "visible" to search engines than html-based sites. As the volume of Web content increases exponentially and people increasingly rely on Internet searches, we will need to solve this problem of search engine visibility.



Educators, students, and scientists present their idea of a gene on *Dynamic Gene*'s home page.

We have already undertaken several simple strategies: registering site maps on Google; creating html directories of the sites on our servers; and cross-featuring newer sites on other more established sites or within the *Resources* section of *Gene Almanac*. We are also working on more involved solutions to the visibility problem. Beginning in July, our sites benefited from "piggybacking" on a Google AdWords grant. AdWords is Google's advertising program that displays "sponsored" links on the right side or top of a search results page. Through the grant, we receive these advertisements free-of-charge. For each DNALC site, a set of keywords is stored in the AdWords account. Each time one of the keywords is typed into Google's search box, a short ad for the site is displayed and logged as an "impression." If the searcher clicks on our ad, it counts as a "click-through" and a cost per click of up to \$1.00 is applied. *DNA from the Beginning* is our most successful site on AdWords, with 2,608,437 impressions and 43,356 click-throughs. Not surprisingly, 79.28% of these click-throughs resulted from a search of "DNA." All DNALC sites received 5,901,454 impressions and 62,740 click-throughs, which would have cost \$37,106 for a commercial enterprise to purchase from Google. A quick analysis of search engine referrals in the first half of 2007 (prior to initiating the AdWords program) versus the second half showed a 2% increase.

Internet site	Average	Average		
	visit	monthly	Visits	% Change
Content-based sites:	(min)	bandwidth	in 2007	from 2006
Gene Almanac	8:33	66.45 GB	1,923,185	-16.37
DNA from the Beginning	8:32	29.68 GB	1,451,572	-1.99
Your Genes, Your Health	7:40	46.97 GB	962,151	-13.72
DNA Interactive & myDNAi	8:24	100.43 GB	1,459,865	15.26
Image Archive on the American Eugenics Movement	16:28	11.83 GB	731,913	120.86
Inside Cancer	7:09	30.08 GB	196,138	62.98
Laboratory/bioinformatics sites:				
BioServers	16:10	2.29 GB	251,597	10.13
Genetic Origins	7:04	1.59 GB	132,748	-12.06
Greenomes	3:27	0.40 GB	9,443	10.60
Dynamic Gene	6:20	0.60 GB	7,986	n.a.
Silencing Genomes	8:11	0.44 GB	12,168	n.a.
DNALC Kits/Carolina Collaboration	15:26	1.60 GB	4,396	n.a.
All sites			7,143,172	2.00

In addition, the increasing use of sophisticated search engines to find specific information runs counter to narrative structure of our older content sites. Thus, we are decomposing all our Internet sites into content "atoms" that can be searched for and viewed independently. Using the content management system (CMS) created for *Genes to Cognition Online*, each item is equipped with meta-tags that make it more visible to search engines and more useful to end users. Each animation and video item is saved as an individual atom of content with a CMS entry including keywords, media type, and educational uses and context. We are also linking the atomized content to a specialized search tool/viewer that will soon be a major feature of a redesigned *Gene Almanac* portal. We look forward to the day when our CMS, meta-tag, and search tool/viewer will deliver exactly what any visitor is looking for.

#### Genes to Cognition Online

A cornerstone of DNALC's strategy to maintain its leadership in online science education has been to stay in touch with thought leaders in research and education. Thus, late in 2006, we hosted *New Horizons in Internet Site Development*, a 2.5-day conference that brought together experts in cognitive and neural science, learning theory, and technology to determine how research can support science teaching using advanced Internet technologies. In 2007, we responded to insights from the conference with a number of content and design initiatives to improve *Genes to Cognition (G2C) Online*, an Internet site on the molecular basis of human thinking and disorders of thinking that we are developing under grants from the Dana Foundation and the William and Flora Hewlett Foundation.

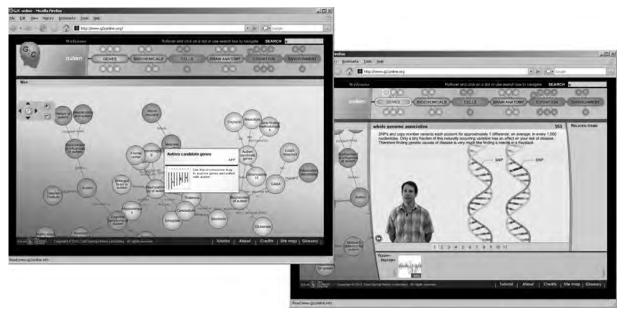
Insights were collated to produce a working paper of performance indicators, intended to guide project development. One of the main recommendations was the need to create a smooth interface for interacting with content. We responded by creating a networked map that builds on open-source code recently developed by The Media Lab at the Massachusetts Institute of Technology. The map displays site content as a network of dimensional content "atoms." These atoms cluster around major nodes such as schizophrenia, autism, or neuroimaging and are direct translations of expert concept maps we elicited from science experts in 2006. The atom map provides an enticing interactive entrée to G2C Online content, allowing users to visualize relationships between content items. Rolling over an atom provides a preview of the content item which can be accessed by a single click. Users can also make use of traditional online mapping tools such as zoom and pan.

We also addressed search and navigation functions. A familiar problem with Internet sites built in *Flash* is that users encounter difficulty switching between recently visited items. Thus, we developed a history function that keeps track of content that makes for easy forward/backward navigation.

Interactivity with content was a major theme in our Advisory Panel meeting, which we convened in October. We followed up on the Panel's recommendation to make the atom map the primary tool for accessing content. Now, when users visit G2C Online, their first interaction with material will be with the map, which provides a visual impact. Further interaction with the atoms should encourage users to make associations between different areas of research.

Following the meeting, we agreed to build two major interactive animations, which will be the centerpiece of the G2C Online project—an interactive brain map and a three-dimensional action potential animation. We are currently in negotiations with an animation studio, AXS-3D, to develop the content. The 14 advisors and staff members who attended the annual meeting were pleased with the free-flowing and frank discussions and willingness to take changes on board.

Project development was additionally guided by a series of evaluations conducted with the Center for Children and Technology. We used two different types of assessments, which enabled us to troubleshoot potentially problematic content and design issues. One-on-one qualitative evaluations with students from Philadelphia and New York City high schools allowed us to assess how students independently explore G2C *Online.* We learned that Internet site users generally cannot view animations and listen to narration simultaneously. In response, we restructured relevant items to make animation and narration features sequential as opposed to parallel. The second arm of the evaluation program consisted of a usability study conducted with 92 high school students from Long Island and Philadelphia. We identified problems with functionality and slow-loading media items that were addressed in a subsequent revision of the site.



Another step in the evolution of the *Genes to Cognition* Internet site; users will navigate the site using the network map. Project staff expect to launch the site in 2008.

G2C Online content continues to evolve. During the year, we edited more than 200 video items and made many available on our demo site. We collaborated with the Dana Foundation to repackage and host 68 articles from www.dana.org. In addition, we stepped up production of educational tools and created a number of innovative media, including:

- *Fly School*, an interactive game that allows students to structure experiments to test memory in normal and mutated fruit flies. This module was developed in collaboration with CSHL researcher Tim Tully.
- Model Center, a bioinformatics tool that allows students to compare protein sequences in different model organisms.
- Chromosome Map Viewer is also a bioinformatics tool that allows students to examine the chromosome locations and biological functions of genes associated with cognitive disorders.

#### Staff and Interns

In October, DNALC Assistant Director Uwe Hilgert left to become Assistant Dean of the Watson School of Biological Sciences. Reared on a riverboat in Germany, Uwe received a Ph.D. from the Max-Planck Institute for Plant Breeding in Cologne and conducted postdoctoral research at the University of Arizona. Uwe started at the DNALC in 2000 as a high school instructor and then quickly became leader of bioinformatics teacher training under an HHMI grant. As Assistant Director, beginning in 2005, Uwe assumed responsibility for all of the DNALC's professional development activities, in addition to overseeing the instructional staff and the operations of DNALC *West*. Uwe's stamina, dedication, and attention to detail will be sorely missed.

After Uwe's departure, the assistant directorship was split into two positions. Amanda McBrien became Assistant Director for Instruction, and Bruce Nash became Assistant Director for Science. Amanda joined the DNALC 1998, and under her direction, the middle school program has grown by 65% and become a major source of annual operating income. She brings to her new position intimate knowledge of local school systems and experience as an expert trainer. Amanda is responsible for the smooth running of student programs, including field trips, in-school instruction, summer camps, and Watson School teaching rotations. Bruce Nash earned his Ph.D. in molecular genetics at the University of Toronto and conducted postdoctoral research on cell division in *C. elegans* at the University of Oregon. He was specifically recruited to bring *C. elegans* and



New staff at the DNALC in 2007 (left to right): Jennifer Cutillo, Jermel Watkins, Brian Lang, Stephen Blue, and Valerie Meszaros

RNAi technology to the DNALC. Bruce is responsible for technical support of the lab and DNA sequencing programs, development of new labs, and external teacher training.

At mid year, we lost three innovative and inspirational instructors. Greg Chin returned to his native San Jose to spend time with his family. After receiving a Ph.D. in Developmental Biology from Stanford University and conducting postdoctoral research at the DNAX Research Institute, Greg was recruited in 2005 (along with Bruce Nash) to jump-start our RNAi effort. David Gundaker moved to Dover, Massachusetts, with his family to accept a full-time teaching position at the Charles River School. He came to the DNALC in 2005 with master's degree in education and real-world teaching skills developed in middle schools in Colorado and Long Island. Laura Johns took a position with the technical support staff of the biotech company, Invitrogen. With a bachelor's degree in genetics and graduate studies in marine chemistry, Laura brought the technical skills needed to administer our DNA sequencing service.

We were pleased to bolster the DNALC's instructional staff by welcoming two high school instructors, Jermel Watkins and Brian Lang, and one middle school instructor, Jennifer Cutillo. We were especially happy to welcome back Jermel, who began his science career as a DNALC intern from 1994 to 2000. During the summers, he also worked alongside his father and DNALC collaborator Jerry Watkins, teaching *DNA Science* to minority students from his home school, Central Islip. Jermel went on to earn his Ph.D. in molecular and cellular pharmacology at Stony Brook University. After receiving his bachelor's degree from South Hampton College in marine microbiology, Brian worked as a lab technician at Pall Corporation. He went on to receive a master's degree in secondary education and New York State certification. After receiving her bachelor's degree in biology and secondary education from Providence College, Jennifer taught life science and biology for two years in Boston.

The *BioMedia* Group received a boost when Stephen Blue started late in the year as a part-time multimedia designer. Stephen is a graduate of Parsons School of Design, where he is an adjunct computer instructor.

In the spring, the administrative staff lost two strong clerical workers. Nancy Daidola left to pursue personal goals, and Stacy Leotta took on a position in the CSHL Office of Sponsored Programs. Prior to joining the DNALC in 1999, Nancy built her skills in administration at Grumman Aerospace and as real estate agent with Coldwell Banker Sammis. Nancy performed a myriad of administrative tasks that kept the DNALC running smoothly. Stacy joined the DNALC in 2005, using her database skills to aid in the computerization of the front office. Valerie Meszaros arrived in the spring to fill the open administrative position left by Stacy. Valerie, a Long Island native, was formerly an editor and writer for Healing Tao Press.

Our internship program continues to offer Long Island high school and college students the opportunity to gain practical laboratory experience. Joining the intern program in 2007 were Charmaine Browne (Westbury High School), Victoria Grace (Oyster Bay High School), Emily Lopes (Commack High School), and Stephanie Parascandolo (Half Hollow Hills High School). Tara Dolan (University of Miami) and Danielle Sganga (Vanderbilt University), who were graduates of the first CSH Partnership Program, joined with current Cold Spring Harbor High School student Rachel Gellerman to work on RNAi and C. *elegans* under the guidance of Bruce. New members of the intern team joined returning high school students Seth Schortz (Half Hollow Hills High School) and Matthew Levy, Hal Mutlu, Arielle Scardino, Nick Wilken, and Janice Yong (all of Kings Park High School). Several interns returned from college to assist with summer workshops: Benjamin Blond (Amherst College), Joseph Hakoopian (Cornell University), Alexandra Sloane (Loyola College), and Margarita Varer (SUNY Binghamton).

High School intern Rachel Stephan (Kings Park), was a semifinalist in the 2007 Intel Science Talent Search for her project on eliminating polychlorinated biphenyls from the environment. Rachel won first place in the environmental science category of the International Science and Engineering Fair and presented her project in New Mexico.

In August, we bid farewell to the following interns as they left for their freshman year at college: Matt Giambrone (Walt Whitman High School) to Cornell University; Carissa Maurin (Lynbrook High School) to Monmouth University; Ronnie Morasse (Plainedge High School) to Stevens Institute of Technology, and Brittany Woods (Cold Spring Harbor High School) to Boston College.

> David A. Micklos Executive Director

### 2007 Workshops, Meetings, and Collaborations

January 2–5	Site visit by Debra Burhans, Canisius College, Buffalo, New York
January 4	Site visit by Magda Hayden, Bob Isakkson, Elena Perrez, and Peter Quick, Bank of America, Melville, New York
January 14	Site visit to Gates Foundation, Washington, D.C.
January 16	Site visit to Gates Foundation, washington, D.C. Site visit by Stephanie Tzall and Charlie Pamaro, Brooklyn Technical High School, New York
- /	
January 18	Site visit by Mike Hyde and Rick Woychik, Jackson Laboratory, Bar Harbor, Maine
January 20	Saturday DNA!, "Designer Experiment" and "Macro Concepts of Microarrays," DNALC
January 25	Site visit by Robert Hoppenstedt, Bethpage Federal Credit Union, Bethpage, New York
January 25	Site visit to Center for Children and Technology, New York, New York
February 1	Cold Spring Harbor High School Partnership Program, Independent Project Presentations, DNALC
February 5–8	Cancer Biomedical Informatics Grid (caBIG) Meeting, Washington, D.C.
February 8	Site visit by Christopher Hahn and Teresa Kemp-Zielenski, United Way Long Island
February 10	Saturday DNA!, "The Mystery of Anastasia Romanov" and "Mitosis, Meiosis, and Chromosomes, Oh Mei!," DNALC
February 13	Site visit by Exploratorium Center for Learning and Teaching, San Francisco, California
February 15	Site visit by Lewis Ranieri, Computer Associates and Hyperion, and Peter Quick, Bank of America, Melville, New York
February 23–24	NSF Plant Molecular Genetics and Genomics Follow-up Workshop, with Minority Fellow Mary Smith, Greensboro, North Carolina
February 28	Site visit by Syd Mandelbaum and WLIW Channel 21, Garden City, New York
March 1	Site visit by Walter J. Dillingham, Jr., Bank of America, New York, New York
March 5, 12, 19	Reading Your DNA, Cold Spring Harbor Central School District Adult Education Workshop, DNALC
March 7	G2C Online interview with Daniel Weinberger, National Institute of Mental Health, Bethesda, Maryland
March 16–17	NSF Plant Molecular Genetics and Genomics Follow-up Workshop, with Minority Fellow Muhammad Milan,
March 10 11	Holly Springs, Mississippi
March 19–20	G2C Online interview with Seth Grant, Wellcome Trust Sanger Institute, Hinxton, United Kingdom
March 22	G2C Online interview with James Watson, CSHL
March 22	Site visit by Charterhouse School, Surrey, United Kingdom
	NSF Dynamic Gene Workshop, Austin Community College, Texas
March 23–24	
March 24	Saturday DNA!, "When Dinosaurs Roamed the Earth" and "CSI: Learning Center," DNALC
March 24	DNA Extraction Student Workshop, American Museum of Natural History, New York, New York
March 25–26	NSF Plant Molecular Genetics and Genomics Follow-up Workshop, with Minority Fellow Javier Gonzalez, Weslaco, Texas
March 26–April 1	National Science Teachers Association Annual Meeting, St. Louis, Missouri
March 27	Hewlett Open Education Meeting, Houston, Texas
March 27–28	NSF Dynamic Gene Workshop, St. Louis Science Center, Missouri
March 28	G2C Research Programme Meeting, London, United Kingdom
April 2	Site visit by Peter Jann, Life Science Zurich Learning Center, Zurich, Switzerland
April 3	Lymphatic Research Foundation meeting, Huntington, New York
April 6–7	NSF Plant Molecular Genetics and Genomics Follow-up Workshop, with Minority Fellow Olga Kopp, Orem, Utah
April 12	Search Engine Strategies Meeting, New York, New York
April 13	New York City Department of Education meeting, New York
April 13–14	NSF Dynamic Gene Workshop, Colorado Springs, Colorado
April 17	Great Moments in DNA Science Honors Seminar: "The Devils' Own Hell: Tasmanian Devil Transmissible Cancer," Elizabeth Murchison, CSHL
April 17	New York City Department of Education meeting, New York
April 19	G2C Online interview with William Kristan, University of California, San Diego
April 21	Saturday DNA!, "How Does Your Garden Grow?" and "Eureka! Art of Scientific Discovery," DNALC
April 21	DNA Extraction Student Workshop, American Museum of Natural History, New York, New York
April 23	Great Moments in DNA Science Honors Seminar: "Cancer and Aging: Getting the Balance Right," Bill
•	Keyes, CSHL
April 25	Site visit from The Times of Northport, New York
April 25	Meeting with Tom Taratko, New York City Department of Education, New York
April 26, May 3, 10	Reading Your DNA, Adult Education Workshop, American Museum of Natural History, New York
April 30	Great Moments in DNA Science Honors Seminar: "Rules for Science," James Watson
May 1	Site visit by William Mak and Suet Ying Lee, Hong Kong Biotechnology Education Resources Centre Limited, China
May 7	New York State Department of Education Task Force meeting, New York Hall of Science, New York
May 9	Site visit by Doug Postl, Agilent Technologies, Wilmington, Delaware
May 11	New York City Department of Education meeting, New York
May 15	Site visit by Marion Conway, Roslyn Savings Foundation, and Tom Calabrese, Daniel Gale Sothebys Real Estate

May 17	The Human Genome Project: Library Training presentation "What DNA Says About Our Human Family,"
	Baruch College, New York, New York
May 21	Cold Spring Harbor Laboratory Association meeting, DNALC
May 19	Saturday DNA!, "Fruit Fly Island" and "Tracking Ancient Treks," DNALC
May 24	Site visit by John Passarelli and Tom Gibbons, Notre Dame Club Development, New York, New York
May 31	Site visit by Robert Root, Brumsic Brandon, Oneil Eastmond, and Constance Clark, Westbury Public Schools; Robert Troiano, and Kim Arias, Project Grad; and Christopher Hahn and Terri Kemp Zielenski, United Way of Long Island
June 1–2	NSF Dynamic Gene Workshop, Canisius College, Buffalo, New York
June 2	As the Worm Turns Student Workshop, American Museum of Natural History, New York, New York
June 4–8	NSF Plant Molecular Genetics and Genomics Workshop, Oklahoma City, Oklahoma
June 5	Site visit by Bob Frehse and Ligia Cravo, Hearst Foundation, New York, New York
June 6	Site visit to Northport High School, New York, for G2C Online
June 6	Cold Spring Harbor High School Partnership Program graduation ceremony, CSHL
June 6, 13, 20	
June 7	Reading Your DNA, Adult Education Workshop, American Museum of Natural History, New York, New York Site visit by Kidgie Williams, Hospitality Committee for United Nations Delegations, Inc., and United Nations' family members, New York, New York
June 8	Site visit by Anne Marie Agnelli, Computer Associates International, Inc., Islandia, New York
June 9	Saturday DNA!, "Jellyfish Genes," DNALC
June 13–14	National Science Foundation <i>iPlant</i> Site Review, University of Arizona, Tucson
-	
June 16	The Iceman Cometh Student Workshop, American Museum of Natural History, New York, New York
June 20	Site visit by Bob Keller, Keyspan Foundation, Hicksville, New York
June 21	G2C Online interview with Portia Iversen, Los Angeles, California
June 25–29	NSF Plant Molecular Genetics and Genomics Workshop, with Minority Fellow Gokhan Hacisalihoglu, Tallahassee, Florida
June 25–29	DNA Science Workshop, DNALC
,	Fun with DNA Workshop, DNALC West
	Fun with DNA Workshop, DNALC
	World of Enzymes Workshop, DNALC
June 28	Site visit by Rod Miller, University of the Sciences in Philadelphia (USP), Russell DiGate, Philadelphia College
June 20	of Pharmacy, and John Porter, Faculty Council, USP, Pennsylvania
July 2–8	DNA Science Workshop, Central Islip, New York
	DNA Science Workshop, DNALC
	Fun with DNA Workshop, DNALC
	Green Genes Workshop, DNALC
	World of Enzymes Workshop, DNALC West
July 9	Site visit by Anna Pascucci, University of Naples, and Liceo Scientifico Statale "G. Salvermini," Sorrento, Italy
July 9–13	DNA Science Workshop, DNALC West
5	Genetic Horizons Workshop, DNALC
	World of Enzymes Workshop, DNALC
July 9–27	Amgen Leadership Symposium, DNALC
July 12	Site visit by Oscar Orrantia Vernaza, Pilar Morla de Orrantia, and Pilar Orrantia Quentin, Junta de Benefi-
July 12	cencia in Guayaquil, Ecuador
July 12–13	National Science Foundation CCLI Grant Review, Arlington, Virginia
July 13	G2C Online interview with Thomas Nuhse, University of Manchester, United Kingdom
July 16	G2C Online interview with Jonathan Sebat, CSHL
July 16–20	Fun with DNA Workshop, DNALC
	Green Genes Workshop, DNALC West
	Human Genomics Workshop, DNALC
July 20	Site visit by Bill and Ursula Niarakis, Hoffman Center, Long Island, New York
July 23–27	Green Genes Workshop, DNALC
	World of Enzymes Workshop, DNALC
July 30–August 3	DNA Science Workshop, DNALC
	Fun with DNA Workshop, DNALC West
	Fun with DNA Workshop, DNALC
	Genetic Horizons Workshop, DNALC
July 31	Site visit by Bob Keller, Keyspan Foundation, Hicksville, New York
August 2	Site visit by Leslie Beller, Christine Knight, Edward Murphy, and Douglas Taylor, University of Virginia
August 6–10	DNA Science Workshop, DNALC
	Green Genes Workshop, DNALC
	World of Enzymes Workshop, DNALC
	World of Enzymes Workshop, DNALC West

August 9	Site visit by Fran Brennan, Veeco Instruments, Woodbury, New York
August 14	Site visit by Joe Novak, G2C Online Advisory Panel, and Joan Novak
August 14	Site visit by Jeff Carstens, Sovereign Bank, Long Island, New York
August 20–24	New York City Department of Education DNA Science and PCR and Bioinformatics Workshops, Brooklyn
0	Technical High School, Brooklyn, New York
August 20–24	DNA Science Workshop, Sarah Lawrence College, Bronxville, New York
August 21	Site visit by Karen Agostisi and Tricia Russell, Office of Congressman Steve Israel
August 23–24	Hackathon Meeting, Chicago, Illinois
August 28	Bioinformatics Seminar, International Chromosome Conference, Amsterdam, The Netherlands
August 31	PTC Bioinformatics, International Chromosome Conference, Vienna Open Lab, Vienna, Austria
August 31	Site visit by Bob Keller, Keyspan Foundation, Hicksville, New York
September 24	Site visit by Dmitri Dumas, Diefendorf Capital Planning Associates, Locust Valley, New York
October 11	Site visit by Roy Crawford, The University of Waikato, New Zealand, and Renee Crawford
October 13	President's Council Meeting at DNALC, Sydney Brenner, Salk Institute; Phil Sharp, McGovern Institute for
	Brain Research at Massachusetts Institute of Technology; Gregory Hannon and Marja Timmermans, CSHL
October 15	G2C Online Advisory Panel Meeting, DNALC
October 20	Saturday DNA!, "Breaking Up is Hard to Do" and "The Ins and Outs of Cancer," DNALC
October 22–24	Howard Hughes Medical Institute Precollege Program Director's meeting, Washington, D.C.
October 31	Enhancing Collaborative Leadership for Improved Performance in Science Education, (ECLIPSE), Albany, New
	York
Oct. 31–Nov. 2	Novartis Exploratory Oncology Development Group Educational meeting, DNALC
November 5	Site visit by Ed Lee, Apollo Developer, Berkeley Bioinformatics and Ontologies Project, Lawrence Berkeley
	National Labs, California
November 7	Site visit by Yoshi Ishikawa, Masahiro Nei, and Lee Shuett, Nikon Instruments
November 12	Site visit by Bob Keller, Keyspan Foundation, Hicksville, New York
November 16–18	Howard Hughes Medical Institute Genomics Education Meeting, Chevy Chase, Maryland
November 17	Saturday DNA!, "Yeasty Beasties" and "Beyond DNA," DNALC
November 27–28	NSF Dynamic Gene Workshop, Fernbank Science Center, Decatur, Georgia
November 28	National Association of Biology Teachers, "Sense in Molecules," Atlanta, Georgia
November 29	National Association of Biology Teachers meeting, "Detecting GM Food by PCR," "Dynamite WWW Teaching
	Resources," Atlanta, Georgia
December 5	Presentation to New York State Genetics Task Force, New York University Medical Center
December 7	NSF Dynamic Gene Workshop, Caltech, Pasadena, California
December 7	Singapore Primary Teachers Attachment, DNALC
December 15	Saturday DNA!, "Iceman" and "The Buzz on Bees," DNALC
December 21	G2C Online interview with Jon Lieberman, Psychologist, Hampton Bays, New York

## Sites of Major Faculty Workshops 1985-2007

Key: Midd	lle School	High School	College		
ALABAMA		University of Alab	ama. Tuscaloosa		1987-1990
ALASKA		University of Alas			1996
ARIZONA		Tuba City High Sc			1988
ARKANSAS			Jniversity, Arkadelphia		1992
CALIFORNIA	ł		niversity, Fullerton		2000
		California Institu	e of Technology, Pasadena		2007
		Canada College, R	edwood City		1997
		City College of Sa	n Francisco		2006
		Contra Costa Cou	nty Office of Education, Pleasant	Hill	2002
		Foothill College, 1	los Altos Hills		1997
		Harbor–UCLA Re	search & Education Institute, To	rrance	2003
		0	edical Research Institute, Torra	nce	2006
		Laney College, Oa			1999
		Lutheran Universi	2 ·		1999
		Pierce College, Lo			1998
			Biological Studies, La Jolla		2001
		San Francisco Sta			1991
		San Jose State Ur			2005
		University of Calif			1986
		,	fornia, Northridge		1993
COLORADO		Aspen Science Ce			2006
		Colorado College,			1994, 2007
		United States Air University of Cold	Force Academy, Colorado Sprir	ngs	<b>1995</b> 1998
CONNECTIC	דוזי	,			1998
FLORIDA	.01	Choate Rosemary			1997
FLOKIDA			High School, Tampa Il & Mechanical University, Talla	harren	2007
			h Senior High School	anassee	1991
			ni School of Medicine		2000
			ern Florida, Pensacola		1991
GEORGIA		Fernbank Science			1989, 2007
obolicini		Morehouse Colleg	,		1991, 1996–1997
HAWAII			ondary School, Honolulu		1990
IDAHO		University of Idah			1994
ILLINOIS		Argonne National			1986, 1987
		University of Chi			1992, 1997
INDIANA		Butler University,			1987
IOWA		Drake University,	Des Moines		1987
KANSAS		University of Kans			1995
KENTUCKY		Murray State Univ	resity		1988
		University of Kent	ucky, Lexington		1992
			University, Bowling Green		1992
LOUISIANA			blic Schools, Harvey		1990
			ligh School, New Orleans		1993
MAINE		Bates College, Lev			1995
			od Research, Scarborough		2002
MARYLAND		Annapolis Senior			1989
			Research Center, Frederick		1995
		McDonogh Schoo			1988
		Montgomery Cour		.1 1	1990–1992
			or Biotechnology Information, Be	thesda	2002
		St. John's College, 1		•	1991
MASSACHUS	SETTS		yland, School of Medicine, Balt	more	1999 1086
MASSACHUS	00110	Beverly High Scho Biogen Combridge			1986 2002
		Biogen, Cambridg Boston University			1994, 1996
			niversity School of Medicine		1994, 1996 1997
		Dover-Sherborn H			1997 1989
		Randolph High Sc			1988
		randorph r ngh oc			1700

	Winsor School, Boston	1987
	Whitehead Institute for Biomedical Research, Cambridge	2002
MICHIGAN	Athens High School, Troy	1989
MINNESOTA	University of Minnesota, St. Paul	2005
MISSISSIPPI	Mississippi School for Math & Science, Columbus	1990–1991
	Rust College, Holly Springs	2006–2007
MISSOURI	Stowers Institute for Medical Research, Kansas City	2002
	Washington University, St. Louis	1989, 1997
NEVADA	University of Nevada, Reno	1992
NEW HAMPSHIRE	New Hampshire Community Technical College, Portsmouth	1999
	St. Paul's School, Concord	1986, 1987
NEW JERSEY	Coriell Institute for Medical Research, Camden	2003
NEW YORK	Albany High School	1987
	American Museum of Natural History	2007
	Bronx High School of Science	1987
	Canisius College, Buffalo	2007
	Columbia University	1993
	Cold Spring Harbor High School	1985, 1987
	Cornell University, Ithaca	2005
	DeWitt Middle School, Ithaca	1991, 1993
	DNA Learning Center	1988–1995,2001–2004,
	0	2006–2007
	DNA Learning Center	1990, 1992, 1995, 2000
	DNA Learning Center	1990–1992
	DNA Learning Center West	2005
	Fostertown School, Newburgh	1991
	Huntington High School	1986
	Irvington High School	1986
	Junior High School 263, Brooklyn	1991
	Lindenhurst Junior High School	1991
	Mt. Sinai School of Medicine	1997
	New York City Department of Education	2007
	New York Institute of Technology	2006
	New York Institute of Technology	2006
	Orchard Park Junior High School	1991
	Plainview-Old Bethpage Middle School	1991
	The Rockefeller University	2003
	State University of New York, Purchase	1989
	State University of New York, Stony Brook	1987–1990
	Stuyvesant High School, New York	1998–1999
	Titusville Middle School, Poughkeepsie	1991, 1993
	Trudeau Institute, Lake Saranac	2001
	Union College, Schenectady	2004
	U.S. Military Academy, West Point	1996
	Wheatley School, Old Westbury	1985
NORTH CAROLINA	CIIT Center for Health Research, Triangle Park	2003
	North Carolina Agricultural & Technical State University, Greensboro	2006–2007
	North Carolina School of Science, Durham	1987
OHIO	Case Western Reserve University, Cleveland	1990
	Cleveland Clinic	1987
	North Westerville High School	1990
OKLAHOMA	Oklahoma City Community College	2000
	Oklahoma City Community College	2006–2007
	Oklahoma Medical Research Foundation, Oklahoma City	2001
	Oklahoma School of Science and Math, Oklahoma City	1994
OREGON	Kaiser Permanente-Center for Health Research, Portland	2003
PENNSYLVANIA	Duquesne University, Pittsburgh	1988
	Germantown Academy	1988
SOUTH CAROLINA	Clemson University, Clemson	2004
	Medical University of South Carolina, Charleston	1988
	University of South Carolina, Columbia	1988
TEXAS	Austin Community College-Rio Grande Campus	2000
	community, consistent community of the community	

	Austin Community College-Eastview Campus	2007
	J.J. Pearce High School, Richardson	1990
	Langham Creek High School, Houston	1991
	Southwest Foundation for Biomedical Research, San Antonio	2002
	Taft High School, San Antonio	1991
	Texas A&M, AG Research and Extension Center, Weslaco	2007
	Trinity University, San Antonio	1994
	University of Texas, Austin	1999, 2004
UTAH	University of Utah, Salt Lake City	1993
	University of Utah, Salt Lake City	1998, 2000
	Utah Valley State College, Orem	2007
VERMONT	University of Vermont, Burlington	1989
VIRGINIA	Eastern Mennonite University, Harrisonburg	1996
	Jefferson School of Science, Alexandria	1987
	Mathematics and Science Center, Richmond	1990
	Mills Godwin Specialty Center, Richmond	1998
	Virginia Polytechnic Institute and State University, Blacksburg	2005
WASHINGTON	Fred Hutchinson Cancer Research Center, Seattle	1999, 2001
	University of Washington, Seattle	1993, 1998
WASHINGTON, D.C	Howard University	1992, 1996
WEST VIRGINIA	Bethany College	1989
WISCONSIN	Blood Center of Southeastern Wisconsin, Milwaukee	2003
	Madison Area Technical College	1999
	Marquette University, Milwaukee	1986, 1987
	University of Wisconsin, Madison	1988, 1989
	University of Wisconsin, Madison	2004
WYOMING	University of Wyoming, Laramie	1991
AUSTRALIA	Walter and Eliza Hall Institute and University of Melbourne	1996
AUSTRIA	Vienna Open Lab	2007
CANADA	Red River Community College, Winnipeg, Manitoba	1989
ITALY	Porto Conte Research and Training Laboratories, Alghero	1993
	International Institute of Genetics and Biophysics, Naples	1996
PANAMA	University of Panama, Panama City	1994
PUERTO RICO	University of Puerto Rico, Mayaguez	1992
	University of Puerto Rico, Mayaguez	1992
	University of Puerto Rico, Rio Piedras	1993
	University of Puerto Rico, Rio Piedras	1994
RUSSIA	Shemyakin Institute of Bioorganic Chemistry, Moscow	1991
SINGAPORE	National Institute of Education	2001-2005
SWEDEN	Kristineberg Marine Research Station, Fiskebackskil	1995
	Uppsala University, Uppsala	2000
THE NETHERLANDS	International Chromosome Conference, Amsterdam	2007

## DOLAN DNA LEARNING CENTER GRANTS

Grantor	Program	Duration of Grant	2007 Funding⁺
FEDERAL GRANTS			
National Institute of Health	Science Education Partnership Award: Nationwide		
	Dissemination of Inside Cancer Internet Site	8/07-7/09	\$ 19,753
National Science Foundation	Course, Curriculum, and Laboratory Instruction Progam:		
	Nationwide Dissemination of RNAi Curriculum	9/07-8/09	10,973
National Science Foundation	Plant Genome Initiative Educational Outreach:		
	Minority Fellows and Regional Plant Genomics Footlockers	9/04-8/07	58,517
National Science Foundation	Plant Genome Initiative Educational Outreach:		
	Construction and Nationwide Dissemination of		
	Dynamic Gene Internet Site	12/05-11/07	141,111
AAAS/NSF	National Science Digital Library: Meta-tagging DNALC		
	Internet Content for BiosciEdNet	10/05-9/09	50,868
Washington University/NSF	Plant Genome Initiative Educational Outreach:		
	Multimedia Materials on Maize Genome Sequencing	11/05-10/08	17,705
Cornell University/NSF	Plant Genome Initiative Educational Outreach:		
	Minority Fellows and Regional Plant Genomics Footlockers	9/05-8/08	52,382
USDA	Systematic Determination of the Maize Gene Set:		
	Educational Outreach	2/06-1/07	3,178
NONFEDERAL GRANTS			
Amgen Foundation	Amgen Leadership Symposium	4/05-12/08	\$ 85,233
Clemson University	DNALC Licensing	2007	50,000
Dana Foundation	Genes to Cognition (G2C) Online Internet Site Development	10/04-9/08	239,986
Dialog Gentechnik	DNALC Licensing	2007	24,975
Goldman Sachs Foundation	Harlem DNA Lab Planning	2007	50,000
Hewlett Foundation	Genes to Cognition (G2C) Online Internet Site Evaluation	10/05-10/09	68,983
HHMI Foundation	Pre-College Science Education Initiative: NYC		
	Teacher Training	9/07-8/08	21,878
Jerome L. Greene Foundation	Harlem DNA Lab Equipment	2007	100,000
	DNALC West Operating Support	2007	50,000
Porter Foundation	Scholarships for Minority and Disadvantaged Students	2007	30,000

The following schools each contributed \$1,000 or more for participation in the Curriculum Study Program:

Bellmore-Merrick Central High School District	1,250
Fordham Preparatory School	1,250
Garden City Union Free School District	1,250
The Green Vale School	2,750
Half Hollow Hills Central School District	1,250
Harborfields Central School District	1,500
Huntington Union Free School District	1,250
Island Trees Union Free School District	1,500
Jericho Union Free School District	1,500
Lawrence Union Free School District	1,250
Levittown Union Free School District	2,750
Locust Valley Central School District	1,500
Massapequa Union Free School District	1,500
North Shore Central School District	1,250
North Shore Hebrew Academy	1,500
Oceanside Union Free School District	1,500

Oyster Bay-East Norwich School District	1,250
Plainedge Union Free School District	1,500
Plainview-Old Bethpage Central School District	1,250
Portledge School	1,500
Port Washington Union Free School District	1,500
Ramaz School	2,750
Roslyn Union Free School District	2,750
South Huntington Union Free School District	1,500
Syosset Central School District	2,750
Yeshiva University High School for Girls	1,500

The following schools each contributed \$1,000 or more for participation in the Genetics as a Model for Whole Learning Program:

Allen Christian School	\$ 1,150
Bay Shore Union Free School District	4,675
Bellmore Union Free School District	5,400
Bellmore-Merrick Central School District	16,600
Bethpage Union Free School District	1,950
Deer Park Union Free School District	1,950
Eastern Middle School	4,950
East Meadow Union Free School District	2,297
East Williston Union Free School District	2,297 2,700
Elwood Union Free School District	
Floral Park – Bellerose Union Free School District	3,820
	5,400 2,550
Friends Academy Gordon City Union Free School District	7,005
Garden City Union Free School District Great Neck Union Free School District	13,380
The Green Vale School	13,380
Half Hollow Hills Central School District	
Herricks Union Free School District	7,125 1,650
Huntington Union Free School District	6,925
Jericho Union Free School District	
Lawrence Union Free School District	15,625
Locust Valley Central School District	14,100 8,587
Mamaroneck Union Free School District	3,600
Mamaroheck Omon Free School District Mattituck-Cutchogue Union Free School District	1,375
Matthuck-Cutchogue Onion Free School District Merrick Union Free School District	1,200
Mott Hall V Middle School	2,000
North Bellmore Union Free School District	2,000
North Definition Onion Free School District	
Oceanside Union Free School District	1,187
	1,125 5,575
Old Westbury School of the Holy Child	
Oyster Bay - East Norwich Central School District	2,515
Park City Prep Charter School	1,350
Plainview-Old Bethpage Central School District	3,830
Port Washington Union Free School District	5,350
Roberto Clemente Middle School Rockville Centre Union Free School District	1,000
	11,100
Scarsdale Union Free School District	1,325
St. Dominic Elementary School	3,900
St. Edward the Confessor School	1,820
Syosset Central School District	29,625
Yeshiva Darchei Torah	1,900

+ Includes direct and indirect costs.



## **Dolan DNA Learning Center**

Cold Spring Harbor Laboratory One Bungtown Road Cold Spring Harbor, New York 11724

Located at 334 Main Street (Route 25A) in Cold Spring Harbor Village

Phone 516-367-5170 Fax 516-367-5182 Email dnalc@cshl.edu

Visit us on the Internet at www.dnalc.org